
## **HOW TO DRAW PEANUT**

Tools needed: pencil, rubber, black marker pen, crayons or colouring pencils

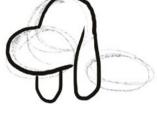
1. Start with light pencil shapes



2. Add ears and head with marker pen



3. Add body, tail and legs



4. Add eyes, nose and mouth



5. Rub out pencil lines



6. Add colour!











PAICE BRADDOCK

£6.99 • Paperback • 5+

Share your us online! @nosycrow



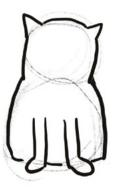
## **HOW TO DRAW BUTTER**

Tools needed: pencil, rubber, black marker pen, crayons or colouring pencils


1. Start with light pencil shapes



3. Add body, tail and legs



5. Rub out pencil lines




ON OUR WEBSTA



2. Add ears and head with marker pen



4. Add eyes, nose and mouth



6. Add colour!



RULTER,
& CRACKERS
PUPPY PROBLEMS

PAIGE BRADDOCK

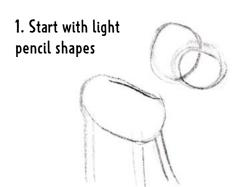
£6.99 • Paperback • 5+

Share your drawings with us online! @nosycrow nosycrowactivities

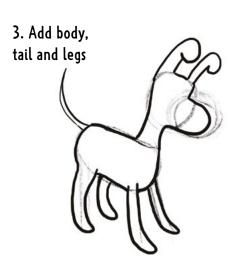


### **HOW TO DRAW CRACKERS**


Tools needed: pencil, rubber, black marker pen, crayons or colouring pencils




















PAIGE BRADDOCK

£6.99 • Paperback • 5+

Share your drawings with us online! @nosycrow <sup>t</sup>nosycrowactivities



# DESIGN YOUR OWN PEANUT, BUTTER, & CRACKERS COVER

Now that you know how to draw our troublesome trio you can design your very own cover for a new *Peanut, Butter, & Crackers* comic book! Pick a title and draw our furry friends in action!









PAIGE BRADDOCK

£6.99 • Paperback • 5+


Share your
drawings with
us online!
@nosycrow
#nosycrowactivities



#### CREATE A COMIC BOOK CHARACTER

Ever wanted to write your own animal comic book? Well, first you need a main character! Will they be a pet like *Peanut, Butter, & Crackers* or will they be a wild animal like a tiger or a bear?

Fill in the below fact file on your character and draw a picture of them in the middle.



£6.99 • Paperback • 5+